**Management Systems Production Engineering** 

2015, No 3 (19), pp 179-188

Date of submission of the article to the Editor: 05/2015 Date of acceptance of the article by the Editor: 07/2015

DOI 10.12914/MSPE-13-03-2015



## VARIANT ASSESSMENT OF EXPLOITATION POLICY OF SELECTED COMPANIES MANAGING TECHNICAL NETWORK SYSTEMS

Andrzej LOSKA Silesian University of Technology

## Abstract:

The article presents the practical conditions of the implementation of the taxonomic method for assessing the exploitation policy, developed by the author and described in the article entitled Methodology of variant assessment of exploitation policy using numerical taxonomy tools (Management Systems in Production Engineering no 2(18)/2015) [19]. In the first part of the article, the elaborated (by the author) methodology has been verified on the basis of maintenance data of three companies, that manage technical network systems (water supply system, sewage system, heating system). The second part of the article includes interpretation of the findings of assessment of exploitation policy of analyzed technical network systems, as well as indications of possible proceedings into studied companies, in the field of maintenance works realization.

Key words: exploitation policy, numerical taxonomy, technical network systems, maintenance management

## INTRODUCTION

The results presented in the article, are a continuation of research conducted by the author on ways to assess the functioning of the technical staff in industrial and service companies. The starting point is method to assess the exploitation policy developed by the author, which was described in [19]. In this regard:

- a) it was defined the scope of exploitation policy term, as a set of features and their representation for the needs of realization of decision-making situations within the exploitation decision-making process,
- b) it was assumed and justified, that as complete description of exploitation policy has a multi-faceted nature and can be achieved in the way of building models depicting the relationship between technical, organizational and economic aspects of operating technical systems and functioning maintenance staff,
- c) it was assumed and justified, that quantitative assessment of exploitation policy should be carried out on the basis of a multi-dimensional set of values, resulting from the realization of maintenance works of certain categories, in terms of key features describing the most important aspects of functioning maintenance staff,
- d) it was developed a method for quantitative assessment of exploitation policy, which involves taxonomic transformation of key feature values (describing in a distributed manner different parts of the exploitation processes), in the synthetic variable,
- e) it was assumed and justified, that obtained synthetic variable can be interpreted as a specific resultant of assessment of exploitation policy in the field of concerned events and exploitation processes,
- f) developed method to assess the exploitation policy allows to carry out a variant comparative analysis, which impacts the exploitation decision-making process.

Later in this article, developed and described in the [19] a multi-faceted method to assess the exploitation policy has been verified in the conditions of functioning three distinct technical network systems: the water supply system, the sewage system and the heating system.

The article includes results of statutory research no. BK 223/ROZ3/2015, carried out at the Institute of Production Engineering of the Silesian University of Technology. Included results are one of the key parts of the author's research on the methodology of modelling exploitation decisionmaking process using scenario methods.

## **EXPLOITATIN SPECIFICITY OF TECHNICAL NETWORK** SYSTEMS

Technical network systems are included in the infrastructure, which is the basis for functioning engineering sectors of industrial companies and municipal services [4, 9]. Typical examples of the technical network systems, which are the research subject, included in this article, are: the water supply system, the sewage system and heating system [10, 11, 27].

Realization of exploitation processes into technical network systems are the subject of numerous works and scientific publications, including the technical aspects of their construction [1, 5, 10, 11, 27, 36], or maintenance procedures [3, 6, 7, 8, 9, 24, 25]. It should also be pointed out attempts to develop and verify the economic models describing cost-effectiveness of operation of technical network systems, as well as the desirability and possibility of renewal [12, 28, 29, 32]. Especially important areas of published research papers is a trenchless early identification of network leaks and damage of its armament, as well as statistical analysis of wear (reliability assessment), in the material aspect, or in view of influences with external environment [13, 18, 22, 31, 33, 34]. As a result of conducted detailed literature analysis, it was observed:

- significantly higher research interest of exploitation processes in the phase – before the event (including identification, location and assessment of damages causes), than in the phase – after the event (including maintenance procedures, organization and optimization of maintenance resources),
- assessment of the effects of exploitation decisionmaking process is characterized by uniqueness for each class of technical network systems, concerned here; this results in a large variety of measures, built on an individual basis and interpreted within different frames of reference.

Typical modelling ways of describing exploitation policy (including: model of areas and tasks of realization of management functions [2, 14], Business Centered Maintenance model – BCM [16, 20], Total Productive Maintenance model – TPM [23, 30], or graph model [17, 35] are typical for the technical productive systems. The specificity of exploitation of technical network systems [13, 15, 18], makes it necessary to include the constraints, both in developing exploitation policy models, as well as in selection of features forming the basis for assessing its effectiveness. The key problem is the difficult maintenance access to technical network systems, restricting the possibility of acquiring the feature values, which constitute the core of the assessment, in terms of the above mentioned models. Hence, presented here approach is based on the assumption of:

 common features within the different categories of technical network systems, determining the possibility of development of exploitation policy according to similar technical-organizational-economic principles,  exploitation specificity of technical network systems, causing the need to take account of restrictions, that influence the range of features necessary to take into account, as well as the possibility of their systematic acquiring.

Analysis of acquired data collection of maintenance management works, confirmed that a sufficient set of key features, allowing you to define quantitative image of exploitation policy, includes: cost, time and quantity of completed maintenance works. A separate issue of research in this area remains to develop typical pattern models, as a statistical measure of the similarity of features, which should be subject to comparative assessment with acquired exploitation data collections [26].

## TAXONOMIC ASSESSMENT OF EXPLOITATION POLICY OF ANALYZED TECHNICAL NETWORK SYSTEMS

On the basis of developed method to assess the exploitation policy [19], there was carried out a taxonomic assessment of functioning the maintenance organizations in the selected three companies managing technical network systems, including: water supply system, sewage system, heating system<sup>1</sup>.

Taking into account the specificity and the circumstances of functioning of technical network systems, it was assumed, that the construction of taxonomic model will be based on four categories of maintenance works, and the three key features of exploitation policy, whose interpretation is presented in Table 1.

Taking into account the content of Table 1, scheme of arrangement of input values of taxonomic model, takes the form shown in Table 2.

Table 1

The categories of maintenance works and the key features of exploitation policy, for the needs of developing the taxonomic model of the exploitation policy assessment

Categories of maintenance works	Key features of exploitation policy
Inspections, intended to control and assess the degree of wear or damage of components of the network, armament or engineering equi- pment. Maintenances whose task is to maintain the network in operation. Repairs, whose aim is to remove the effects of unintended events. Overhauls, whose task is to bring the object to the functional (restoration of the initial exploitation potential).	The cost of completed maintenance works, interpreted in the economic area and expressing the level of resource use, especially material, complemented by the value of workload of all works of the type in the analyzed period The time of completed maintenance works, interpreted in the technical area and expressing the level of workload of all maintenance works of the type in the analyzed period Quantity of completed maintenance works, interpreted in organizational area and expressing the resource poten- tial of maintenance organization

Τa	ble	2
IU	vie	2

A set of input features of the exploitation policy assessment model of the technical network systems

		Cost	Time	Quantity
	W/B	w <sub>1</sub>	W2	<b>W</b> <sub>3</sub>
Inspections	b <sub>1</sub>	ch <sub>11</sub>	ch <sub>12</sub>	ch <sub>13</sub>
Maintenances	b <sub>2</sub>	ch <sub>21</sub>	ch <sub>22</sub>	ch <sub>23</sub>
Repairs	b <sub>3</sub>	ch <sub>31</sub>	ch <sub>32</sub>	ch <sub>33</sub>
Overhauls	$b_4$	ch <sub>41</sub>	ch <sub>42</sub>	ch <sub>43</sub>

<sup>1</sup> Due to the range of information, that can be a strategic value, author deliberately omitted the names of the surveyed companies. It does not infuence the value of the analyze, in any way.

In the following works on the taxonomic assessment of exploitation policy of selected technical network systems, there was assumed a common research procedure, consisting of the following steps:

- identification of data sources and their origin locations, for the purpose of ordering value of analyzed features, separately for each technical network system,
- performing taxonomic assessment of exploitation policy, according to the procedure described in [21],
- interpretation of the results, in individual perspective, as well as in a comparative manner, in relation to other analyzed technical network systems.

The diagnosis of functioning of the maintenance organizations in the analyzed companies, showed wide variations in the ways of acquiring, collecting and processing data from maintenance works. These variations can be represented by the following conclusions and observations:

- 1. The range of data collected. In this regard, it was noted:
  - full repeatability of attributes allowing identification of three key features, ie cost, time and quantity of completed maintenance works, in the data acquired

structure, for all three analyzed technical network systems,

- high freedom of interpretation of maintenance works categories, which manifested itself in significant differences of organizing tasks with similar specificity and range of realization (eg. task on clearing drainage channel in one case was maintenance, and repair in another),
- clear and unambiguous distribution of the collected data to location areas, such as zones or districts.
- 2. The ways of acquiring data about progress and results of the maintenance works realization. This aspect concerns organizational and technical differences of maintenance works processes, with a focus on documenting stage. It was observed the practice of two different procedures, which had a potential impact on the range and quality of the acquired data, namely:
- a) slave (current) data acquisition from individual (single) stage of maintenance works,
- b) as-built (final) data acquisition from all (all at once) stages of maintenance works.

Zgłotzenia         Złecenia         Dokumenty/kozsty         Materiały ekspłotacyjne         Hamonogram planów             Nr. evidencyty         Nr. łakyczny         Rodzaj czymości         Stału:         Plan. data tozpocz Data realizacji           LUBU N1         KA 975R         Nr. łakyczny         Rodzaj czymości         Stału:         Plan. data tozpocz Data realizacji           LUBU N1         KA 975R         Nr. łakyczny         Rodzaj czymości         Stału:         Plan. data tozpocz Data realizacji           LUBU N1         KA 975R         Nr. łakyczny         Rodzaj czymości         Stału:         Plan. data tozpocz Data realizacji           60313.057         4641595         Przeolad         Przyczelona         22.01.2010.00.00         E2.01.2010.00.00         E2.01.2010.00.00 <td< th=""><th>ILTRUJ : Status Wszystk</th><th>· · Pracow</th><th>nk 🗌</th><th></th><th></th><th>Jedn zlec</th><th></th><th></th><th></th></td<>	ILTRUJ : Status Wszystk	· · Pracow	nk 🗌			Jedn zlec			
Nr evidencijiv         Nr labijiczny         Rodzaj czynności         Sułur         Pen, data szepocz         Data rasilizacji           LUBUN 11         K5A 979R         Naczewa         2/2 Peaktowana         2/2 01 2010 0000         2/2 01 2010 0000         2/2 01 2010 0000         2/2 01 2010 0000         0/2 01	Zotoszenia Zieceria II	Dokumentu/kosstv   Mate	sisty eksploatacsine	Hamonooram olanó	-1			_	
UUBUN 11         16A 975R         Nacrews         # 2241-2010 0000         2201-2010 1256           6148 001         03339967         Pitacelad         # Pitacelena         # 2241-2010 0000           6313 057         441566         Pitacelad         # Pitacelena         # 2241-2010 0000           L20 2010-000413         05085016         Pitacelad         # Pitacelena         # 2241-2010 0000           L20 2010-000413         05085016         Pitacelad         # Pitacelena         # 2241-2010 0000           L20 2010-000413         05085016         Pitacelad         # Pitacelena         # 2241-2010 0000           L20 2010-001043         05085016         Pitacelad         # Pitacelad         # 2241-2010 0000           L20 2010-001043         05085016         Pitacelad         # 2241-2010 0000         2241-2010 0000           P25         P25         P25         Pitacelad         # 2241-2010 0000         2241-2010 0000           Dpit ceynnoloc         Mace acymackic         Rotacyly pitaeware         # 2041-2010 0000         2241-2010 0955           Dpit ceynnoloc         Mace acymackic         Fitaelaware         # 2041-2010 0000         2241-2010 0955           Dpit ceynnoloc         Mace acymackic         Fitaelaware         # 2041-2010 0000         2241-2010 0955 <th>100000 C</th> <th></th> <th></th> <th></th> <th></th> <th>Plan d</th> <th>ata rozpocz</th> <th>Data realizad</th> <th>i</th>	100000 C					Plan d	ata rozpocz	Data realizad	i
61448-001         033399671         Provelad              Provelad	LUBLIN 11 KBA 979R				Zrealizowan	· 22-01-	2010 00:00	22-01-2010	12.56
1.30/2010 000413         05095016         Przedaład         Przedaład         22 01 - 2010 00 000           1.30/2010 0000413         05095016         Przedaład         Przedaład         22 01 - 2010 00 000           1.30/2010 0002         05095016         Przedaład         Przedaład         20 01 - 2010 00 000         22 01 - 2010 00 00         22 01 - 2010 00 00         22 01 - 2010 00 00         22 01 - 2010 00 00         22 01 - 2010 00 00         22 01 - 2010 00 00         22 01 - 2010 00 00         22 01 - 2010 00 00         000         Mosteriar 00 00 / 0.00         000         000         000         000         000         000         000         000         000         000         000         000         000         000         000         000         <	61448-001	03339967	Przeolad				2010 00:00		
L:33:2006 017750         9848003276         Przedad         Przydzełona         2/2 01-2010 00.00         2/2 01-2010 00.00           P2:1         Przedad         Ziestiowana         2/2 01-2010 00.00         0.00         0.00         0.00         0.00         0.00         0.00         0.00         0.00         0.00         0.00	60313-057	4841596	Przeglad		Przydzielony	• 22-01-	2010 00:00	(	_
PZ:1         PZ:1         Preeded         Zieedcowara         23 01 2010 00 000         22 01 2010 09 55           PZ:5         PI2:ediad         Zieedcowara         20 07 2010 00 000         22 07 2010 09 55           Opis czynności         Rotacji /ty obisku wodomierza         Robcair/ty obisku Wodomierza         Robcair/ty obisku Wodomierza           Rotacji /ty obisku Wodomierza         wW0DOMIERZ         20         Preidad         Preidad załudzeje kostowe           Opis darych obisku S1448 001	L-20-2010-000413	05085018	Pizealad		Przydzielona	• 22-01-	2010 00:00		
P2:5         P2:6         P2:6 <th< td=""><td>L-20-2008-017750</td><td>08AB003276</td><td>Pizeglad</td><td></td><td>Przydzielona</td><td>• 22-01-</td><td>2010 00:00</td><td></td><td></td></th<>	L-20-2008-017750	08AB003276	Pizeglad		Przydzielona	• 22-01-	2010 00:00		
Dpis czynności Nazwa czynności Kontyl planowane/rzsczywiste Rodza/17 go obiektu (Wodomierzo Rodza/17 go obiektu (WODOMIERZ 20 Prisownik odp. 28 [1 ceciak [1 cecia	PZ-1	PZ-1	Przegląd		Zrealizowan	a · 20-01-	2010 00:00	22-01-2010	09.56
Nazwa czynności Kontola wodomierza Kosty planowane/baczywale Poławiał kaludacji kostowe Poławiał k	PZ-5	PZ-5	Pizealad		Zrealizowan	a . 20-01-	2010 00:00	22-01-2010	09.55
Rocka/Typ oblication         WODDOMIERZ         20         Posiada kafudacje kostove           Opis darych objektu         Statks (Status)         Robocima         0.00 /         0.00           Opis darych objektu         Statks (Status)         Not posiada kafudacje kostove         Robocima         0.00 /         0.00           Prisovnik odp. (28         Treeciak         Krytytima         Materially         0.00 /         0.00           Stan. kostovi         Stan. kostovi         Posostaly         0.00 /         0.00         0.00           Dodałskowe informacje         Usługa         0.00 /         0.00<	Opis czynności								
Rodzaj/Typo objektu Wodowierz         WODOMIERZ         20         Postownko objektu Wodowierz         Robzaj/Typo biektu Wodowierz         Notowierz         0,00 /	Nazwa czynności Kontro	la wodomierza				- Koszty plar			
Opis darych obiektu [S1448.001	Bodzai/Tup objektu Wode	mierz - WODON	(IERZ [20		111				
Pracownik odp. 28 [Tzeciak [Koydyna Walterary] 0.00 / 0.00 Jednosti adeosjęce PWK-DN-DF FDW-FW Selicje Gospodarki Wodonieczowej 0.00 / 0.00 Stan. korstow Dodatkowe informacje 2201-2010 12:43 Prosei Eizerika (Stan / Data / Status) Prosei Eizerika (Stan / Data / Status) Prosei Eizerika (Stan / Data / Status)			06 7 BC	61448-001		10056202200			
Jednostka złocająca PWK-DNDF FDW-PW Sekcja Gospodaki Wodomierzowej Usługa 000 / 000 Sten kosztów Zajłoszenie (Dała /Rodząi / Przyczyna) informacje o budzeci Usługa Cast / S Godona w Wprowedzone (2201-2010 12.43 Pomiar Icznika (Sten / Dała / Stetus) Zadanie Zadanie	AND A DOWN THE PROPERTY OF A DOWN	and the second se				a local sector and a sector		the second se	
Stan. koztów Prozestaj koże i Postaj Aledani / Pzyczynaj i informacje o budzeci Usługa Zatrie Zadrale Z 01-2010 12.43 Postaj Katula Zadarie Zadrale Z 01-2010 00.00 Zadrale Z 01-2010 00.00 Zadrale Z		DN-DF-FOW-FW S	ekcia Gospodarki Wodo	merzowei		1 1 1 1 1 1 1 1 1 1 1 1 1 1 1 1 1 1 1			
Dodałkowe informacje Zgłoszenie (Dała /Rodzaj / Pojeczjina) – informacje o budzeci Udługa Cataj 5 Godzina z Wprowadzione (22.01.0210 12.43 – Pomier Iszawka (Stan / Dała / Status) – Prosyce Normaliz Wymag, zakoń, 51.01.2010 00.00						Pozostały			0,00
Usługa Czar (5 Godzina w Wprowadzone 2201-2010 12.43 Priorytel Normalny w Wymag zakoń (31-01-2010 00.00)	Dodatkowe informacje			Zokoszenie (Data	/Rodzaj / Pr	acanal		- Informacys	o budzecie
Czas 5 Godzine Wprowadzone 2261-2010 1243 Pomiar Ilizarska (Stan / Data / Status) Centrum Priorytet Normalny Wyrnag, zakoń (31-07-2010 00.00	Usługa							age to the second	
Priorytet Normalny 🗶 Wyrmag, zakioń 31-01-2010 00.00 Zadanie Zadanie	Czas 5 Godzi	na · Wprowadzo	ne 22-01-2010 12-43	Pomier licznika (S	tan / Data /	Status		Centrum	
	Priorytet Normalny	Wymag, zak	on 31-01-2010 00:00					Zadaria	
	Nr Zlec. 10/ FW/00084	Data odrzuce	nia	Diamothka Par	amelt / Data i	Plan / Wolk /	Watofd		

b)

a)

	d ul. Kujawskiej (zo	Pracownicy - stanowiska: warsztat WP CJA ROBÓT, OPIS ROBÓT Ijęcie pokrywy studzienki, wymiana zaworu, montaż pokrywy)	łaczna Sumaryczna ilość godzin pracy 30	a ilość godzin 784 Stanowisko kosztó							
	d ul. Kujawskiej (zo		ilość godzin pracy	Stanowisko koszt							
		jęcie pokrywy studzienki, wymiana zaworu, montaż pokrywy)	30								
nanie odpowietrzenia pompy pr	zewałowej nr 1 oraz	1 Wymiana zaworu DN 150 przyłącze od ul. Kujawskiej (zdjęcie pokrywy studzienki, wymiana zaworu, montaż pokrywy)									
		2 Wykonanie odpowietrzenia pompy przewałowej nr 1 oraz wymian oleju									
niesienie naciągu głównego taśn wykonanie ruchu próbnego)	112	538-13-255-120									
4 Wymiana zaworów odcinających pompę podgrzewacza powietrza WR nr 1											
Wymiana zaworów odcinających pompę podgrzewacza powietrza WR nr 4 oraz wykonanie odcięcia od strony kolektora 16 538-11-254-056											
Wykonanie wpłęcia instalacji osuszacza do wody grzejnej DEMI ( zakończono prace ), oraz wykonano piankowania połączeń 60 538-14-707-30 preizolacyjnych od budynku stacji sorbentu do osuszacza											
nanie odwodnienia rurociągu za	silającego WR nr 1		8	538-11-251-01							
ont odżużlacza WR nr 1 strona k	ewa i prawa (płasko	wnik ślizgowy, rolki, wymiana taśmy zgrzebłowej prawa strona)	70	538-14-256-13							
	ana zaworów odcinających pom nanie wpięcia instalacji osuszac lacyjnych od budynku stacji sori nanie odwodnienia rurociągu za	ana zaworów odcinających pompę podgrzewacza p nanie wpięcia instalacji osuszacza do wody grzejne lacyjnych od budynku stacji sorbentu do osuszacza nanie odwodnienia rurociągu zasilającego WR nr 1	ana zaworów odcinających pompę podgrzewacza powietrza WR nr 4 oraz wykonanie odcięcia od strony kolektora nanie wpięcia instalacji osuszacza do wody grzejnej DEMI ( zakończono prace ), oraz wykonano piankowania połączeń	ana zaworów odcinających pompę podgrzewacza powietrza WR nr 4 oraz wykonanie odcięcia od strony kolektora 16 nanie wpięcia instalacji osuszacza do wody grzejnej DEMI ( zakończono prace ), oraz wykonano piankowania połączeń 60 nanie odwodnienia rurociągu zasilającego WR nr 1 8							

Fig. 1 Examples of data collecting techniques for the taxonomic assessment of the exploitation policy: a. IT technique – maintenance module of ERP system, b. traditional technique – monthly job card

Each of these means has its own benefits, which should be interpreted individually, in terms of the available potential of maintenance organizations (including availability of personnel, equipment and information-computing). It should also be pointed out some hazards, that in the case of "a" variant, may result in reduction of the effectiveness of realization of maintenance works, under certain conditions of human potential deficiency. In the case of "b" variant – there is a risk of conscious or unconscious omission or misinterpretation of facts and events that took place.

- 3. The data collection techniques. In the analyzed companies there were identified two different techniques used to collect data and information on the completed maintenance works:
  - computer technique, in the form of a network computer system, based on a database used to collect data and information on the realization of maintenance work, and in addition, designating and controlling procedures for acquisition,
  - traditional technique, in the form of cards for maintenance works or reporting books, supplemented with statement and graphs with the use of spreadsheets or word processors.

Examples of two data collection techniques, for the purpose of developing taxonomic exploitation policy assessment models, is shown in Fig. 1. Synthetic summary of key aspects of acquiring, collecting and processing data on performed and completed maintenance works, with regard to the analyzed technical network systems, is summarized in Table 3.

The analysis of data and information on the realization of maintenance works, showed the need to organize values of key features, for the purpose of taxonomic assessment of exploitation policy. To this end, for all three analyzed technical network systems:

- there was identified and determined three key features: cost, time and quantity of completed maintenance works,
- there was identified and determined four categories of maintenance works (inspections, maintenances, repairs, overhauls) and there was assigned works to

them, in terms of range, expected progress and expected effects of the completion,

- there was identified and determined one year, as a uniform date range of acquired data, coincides with complete maintenance cycle for inspection and maintenance tasks,
- there was eliminated or corrected erroneous entries of acquired and collected data, which could affect the results of analyzes improperly and significantly.

Based on prepared data sets, coming from the annual realization of maintenance works (2013 year), calculations were carried out, using the taxonomic model, proposed and described in [21]. The results of calculations, in the form of synthetic measures and absolute geometric distances, for particular categories of maintenance works, are summarized in Table 4.

The results of assessment of exploitation policy, based on a developed taxonomic model, for three analyzed technical network systems, is shown in Fig. 2 (in the collective system: tabular and graphical).

# PATTERN MODELS (VARIANTS) OF EXPLOITATION POLICY ASSESSMENT

Interpretation of the results of taxonomic assessment of exploitation policy, for analyzed technical network systems, includes:

- assessment of features structure in a percentage, divided into categories of maintenance works,
- assessment of determined values of synthetic measures, for particular categories of maintenance works,
- assessment of taxonomic geometric location, for particular categories of maintenance works, in absolute value – distances of particular categories from the beginning of the coordinate system, as well as in relative terms – the mutual distances between particular categories,
- assessment of taxonomic geometric distances from the beginning of the coordinate system, for particular categories of maintenance works.

Table 3

Summary of key aspects of data acquiring, collecting and processing in the range to maintenance work in relation to the analyzed technical network systems

Aspect	Water supply system	Sawage system	Heating system
The scope of data collection	Very high coherence and clarity of data and information	Medium coherence and clarity of data and information	Structural irregularity the scope of data and information
	Division of maintenance activi- ty area on pressure zones	Division of maintenance activity area on district	Division of maintenance activity area on zone
	Consistent use four categories of maintenance works	inonsistent use four categories of maintenance works	Consistent use four categories of maintenance works
The methods of data acquisition	Inspections, maintenances and repairs - as - built	As - built	As - built
	Overhauls - trailing		
The techniques of data collection	Database of "overhaul" module of ERP system	Traditional technique - repairs, overhauls	Traditional technique - heating network together with the armament
		Computer technique - inspec- tions, maintenances	Computer technique - heating plant

Summary of taxonomic measure values of assessment of exploitation policy for analyzed technical network systems

Categories	Water supply	system	Sewage syster	n	Heating syster	Heating system		
of maintenance works	Synthetic measure	Geometric distance	Synthetic measure	Geometric distance	Synthetic measure	Geometric distance		
Inspections	0.0853	0.8569	0.0866	0.9988	0.0962	1.5849		
Maintenances	0.1814	0.6246	0.3340	0.3298	0.0222	1.8227		
Repairs	0.2166	0.7810	0.1224	0.8207	0.0903	1.4773		
Overhauls	0.0531	1.2738	0.2472	0.5803	0.0423	1.7000		

Table 5

Assumptions and criteria for the construction patterns of exploitation policy assessment

#### The initial parameters

- values of features (cost, time and quantity) for 1000 maintenance works,
- classes of complexity of the maitenance works,
- 4 categories of the maintenance works (inspections, maintenances, repairs, overhauls).

The intended effect - the package of patterns

- the pattern model of brakdown strategy "waiting for event" without taking preventive or ahead actions,
- the pattern model of preventive strategy overtaking the occurrence of unintended events, taking into account the statistical reliability criteria,
- the pattern model of predictive strategy conditional realization of the necessary maintenance works, based on the results of the ongoing assessment of technical objects.

The internal structure of patterns built

- dominant influence of the type of the work categories, which are important in a given pattern of exploitation policy,
- less or insignificant influence of the type of the work categories, which are present, by , in small quantities and a small range, in a
  given pattern of exploitation policy.

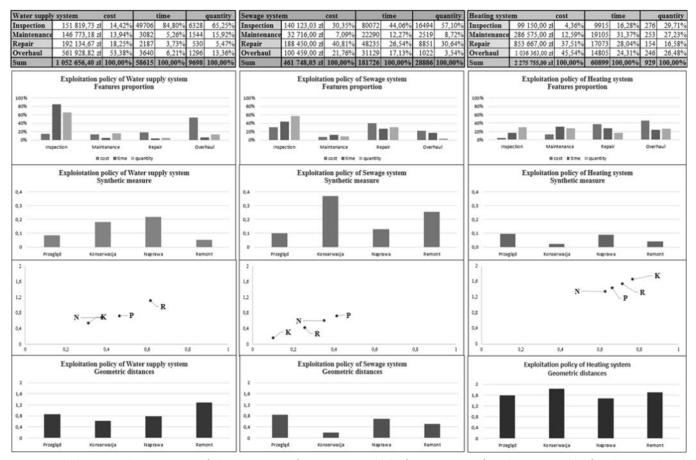


Fig. 2 Tabular – graphic summary of the measures of taxonomic model of assessment of exploitation policy for three analyzed technical network systems

Table 4

Carrying out the analysis according to the above guidelines is possible on a comparable basis, with the use of definable patterns (variants), describing exploitation policy in a quantitative manner (taxonomically). The process of developing pattern models included:

- a) defining assumptions and preliminary parameters, uniformly for all three analyzed technical network systems,
- b) developing and verifying pattern structures of maintenance works, individually for each of analyzed technical network systems,
- c) synthesizing data developing aggregated structures of maintenance works, uniformly for all three analyzed technical network systems,
- d) developing a set of taxonomic pattern models of exploitation strategy, based on the structure of maintenance works, uniformly for all three analyzed technical network systems.

The process of developing pattern models, which was carried out on an analysis of historical data and expert evaluation, taked into account assumptions – summarized in Table 5.

Based on the assumptions, having regard to calculations in accordance with [21], there was prepared:

- a) maintenance works structure of the pattern models, which is listed in Table 6,
- b) a set of taxonomic pattern models, which is shown in Fig. 3 (tabular and graphical way).

## INTERPRETATION OF THE RESULTS OF VARIANT ASSESS-MENT OF EXPLOITATION POLICY OF ANALYZED TECHNICAL NETWORK SYSTEMS

Taxonomic assessment of exploitation policy of analyzed technical network systems showed high diversity of the structure of completed maintenance works (Fig. 2), in particular:

- 1. Exploitation policy, carried out for the analyzed water supply system, is characterized by:
  - lack of distinct absolute taxonomic domination of any categories of maintenance works,
  - the most significant category of repair works (the smallest value of synthetic measure with the largest values of geometric distance – the resultant distance from the beginning of the coordinate system),
  - large quantity and time-consuming diagnostic works (inspections), with their insignificant economic value, which image are the average absolute values of synthetic measure and geometric distances,
  - middle dispersion of particular categories of maintenance works (medium mutual geometrical distances), reflecting in highlighted, but not distinct, relative dominance of overhaul works.

Table 6

Pattern model of breakdown strategy	Inspe	ctions \	weight: 0.05		Main	tenand	es weight: (	).15	Repa	i <b>irs</b> we	ight: 0.7		Overl	hauls	weight: 0.1	
Total quantity of works 1000	Quant	tity 50	Cost [PLN]	Time [hours]	Quan 150	tity	Cost [PLN]	Time [hours]	Quar 700	ntity	Cost [PLN]	Time [hours]	Quan 100	tity	Cost [PLN]	Time [hours]
Complexity level of works: 1	0.5	25	500.00	6.25	0.5	75	1500.00	18.75	0.05	35	700.00	8.75	0.5	50	2500.00	75.00
Complexity level of works: 2	0.2	10	250.00	5.00	0.2	30	750.00	15.00	0.1	70	1750.00	35.00	0.2	20	3000.00	40.00
Complexity level of works: 3	0.15	8	375.00	7.50	0.15	23	1125.00	22.50	0.15	105	21000.00	105.00	0.15	15	3750.00	60.00
Complexity level of works: 4	0.1	5	250.00	5.00	0.1	15	750.00	15.00	0.2	140	35000.00	140.00	0.1	10	5000.00	40.00
Complexity level of works: 5	0.05	3	250.00	2.50	0.05	8	750.00	7.50	0.5	350	175000.00	350.00	0.05	5	7500.00	20.00
Sum	1	50	1625.00	26.25	1	150	4875.00	78.75	1	700	233450.00	638.75	1	100	21750.00	235.00
Pattern model of preventive strategy	Inspe	ctions \	weight: 0.1		Main	tenano	e <b>s</b> weight: (	).55	Repa	iirs we	eight: 0.05		Overl	hauls \	weight: 0.3	
Total quantity of works 1000	Quant 100	tity	Cost [PLN]	Time [hours]	Quan 550	tity	Cost [PLN]	Time [hours]	Quar 50	ntity	Cost [PLN]	Time [hours]	Quan 300	tity	Cost [PLN]	Time [hours]
Complexity level of works: 1	0.5	50	1000.00	12.50	0.05	28	550.00	6.88	0.5	25	500.00	6.25	0.05	15	750.00	22.50
Complexity level of works: 2	0.2	20	500.00	10.00	0.1	55	1375.00	27.50	0.2	10	250.00	5.00	0.1	30	4500.00	60.00
Complexity level of works: 3	0.15	15	750.00	15.00	0.15	83	4125.00	82.50	0.15	8	15000.00	7.50	0.15	45	11250.00	180.00
Complexity level of works: 4	0.1	10	500.00	10.00	0.2	110	5500.00	110.00	0.1	5	12500.00	5.00	0.2	60	30000.00	240.00
Complexity level of works: 5	0.05	5	500.00	5.00	0.5	275	27500.00	275.00	0.05	3	125000.00	2.50	0.5	150	225000.00	600.00
Sum	1	100	3250.00.00	52.50	1	550	39050.00	501.88	1	50	4750.00	26.25	1	300	271500.00	1102.50
Pattern model of predictive strategy	Inspe	ctions \	weight: 0.6		Main	tenano	: <b>es</b> weight: (	).2	Repa	iirs we	eight: 0.05		Overl	hauls	weight: 0.15	
Total quantity of works 1000	Quant 600	tity	Cost [PLN]	Time [hours]	Quan 200	tity	Cost [PLN]	Time [hours]	Quar 50	ntity	Cost [PLN]	Time [hours]	Quan 150	tity	Cost [PLN]	Time [hours]
Complexity level of works: 1	0.05	30	600.00	7.50	0.05	10	200.00	2.50	0.5	25	500.00	6.25	0.5	75	3750.00	112.50
Complexity level of works: 2	0.1	60	1500.00	30.00	0.1	20	500.00	10.00	0.2	10	250.00	5.00	0.2	30	4500.00	60.00
Complexity level of works: 3	0.15	90	4500.00	90.00	0.15	30	1500.00	30.00	0.15	8	15000.00	7.50	0.15	23	5625.00	90.00
Complexity level of works: 4	0.2	120	6000.00	120.00	0.2	40	2000.00	40.00	0.1	5	12500.00	5.00	0.1	15	7500.00	60.00
Complexity level of works: 5	0.5	300	30000.00	300.00	0.5	100	10000.00	100.00	0.05	3	125000.00	2.50	0.05	8	11250.00	30.00
Sum	1	600	42600.00	547.50	1	200	14200.00	182.50	1	50	4750.00	26.25	1	150	32625.00	352.50

#### Management Systems in Production Engineering 3(19)/2015 A. LOSKA - Variant assessment of exploitation policy of selected companies managing technical network systems

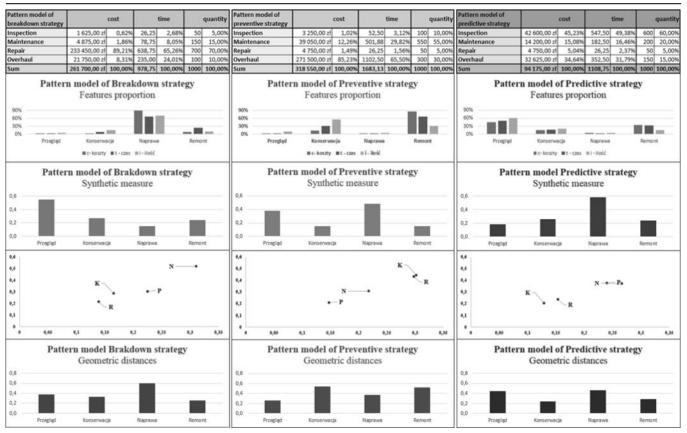


Fig. 3 Tabular-graphic presentation of taxonomic measures of pattern models of exploitation strategy for analyzed technical network systems

According to the above interpretation, it should be noted, that the exploitation policy carried out in relation to the analyzed water supply system is a preventive of diagnostic type – with significant share of corrective works, induced by criterial assessment of the technical condition (significant quantity and time of inspections, at low cost of these works).

- 2. Exploitation policy, carried out for the analyzed sewage system, is characterized by:
  - fairly distinct taxonomic absolute dominance of two categories of maintenance works, that is, inspections and repairs,
  - small (the smallest in the case) taxonomy importance of maintenance works,
  - medium dispersion of categories of maintenance works, with less distance the whole concentration from the beginning of the coordinate system.

In the taxonomic sense, it is difficult to unambiguous interpretation of exploitation policy carried out for the analyzed sewage system. Firstly, there is a fairly clear and comparable importance of two categories of maintenance works, ie inspections and repairs, which are opposite themselves from a methodological point of view. Secondly, small dispersion of the whole concentration, with a little distance from the beginning of the coordinate system indicates a correct, balanced and exploitationally reasonable arrangement of works within particular categories. The above arguments suggest acceptation of this maintenance system as an interim situation, with a great need and possibility to optimize.

- 3. Exploitation policy, carried out for the analyzed heating system, is characterized by:
  - lack of distinct absolute taxonomic domination of any categories of maintenance works,

- greater taxonomic significance of a pair of work categories: maintenances and overhauls, with less significance of pair of work categories: inspections and repairs,
- little distinct taxonomic relative dominance of any categories of maintenance works (ie. low dispersion), with a great distance the whole concentration from the beginning of the coordinate system.

The exploitation policy carried out in relation to the analyzed heating system is a preventive of normative type. This is indicated by balanced arrangement of all types of maintenance works, as well as taxonomic dominance of works (maintenances and overhauls), frequency and range of which is mainly based on the guidelines of reliability tests.

Synthesizing the results of the research, it should be noted, that none of the analyzed cases indicates the dominant category of maintenance works, which unequivocally could constitute nature of exploitation policy. The results of the calculations, and mainly their visualization (Fig. 2), show a wide range of key features (cost, time, quantity of completed maintenance works), making it difficult or impossible to unequivocally identify the specificity of exploitation policy. Therefore, it is necessary to referring the key feature values of analyzed technical network systems to the corresponding analogous features of pattern models of exploitation policy (Fig. 3) and thus, carring out comparative procedures, according to (1) [21]:

$$Ps_{\min} = \min_{1 \ge j \ge 3} \left| \sum_{i=1}^{4} \left( Ss_i - Sw_{ij} \right) \right|$$

$$Pd_{\min} = \min_{1 \ge j \ge 3} \left| \sum_{i=1}^{4} \left( Ds_i - Dw_{ij} \right) \right|$$
(1)

## where:

 $Ps_{min}$  - the result of comparing assessment of exploitation policy of technical system with positioning pattern, in the field of synthetic measure, for particular categories of maintenance works,

 ${\sf Pd}_{\sf min}$  - the result of comparing assessment of exploitation policy of technical system with positioning pattern, in the field of geometric distance, for particular categories of maintenance works,

Ss<sub>i</sub> - synthetic measure of assessment of exploitation policy of technical system, for particular categories of maintenance works,

 $\mathsf{Sw}_i$  - synthetic measure of positioning pattern of assessment of exploitation policy, for particular categories of maintenance works,

Ds<sub>i</sub> - geometric distance value of assessment of exploitation policy, for particular categories of maintenance works,

 $\mathsf{Dw}_i$  - geometric distance value of positioning pattern of assessment of exploitation policy, for particular categories of maintenance works.

Models of exploitation policy of analyzed technical systems take the specificity and nature of positioning patterns, with the highest taxonomic similarity, ie in the case of the smallest resultant values of absolute differences for the corresponding synthetic measures and geometric distances. The results of the calculations are presented in Table 7.

The calculations and comparative analysis in terms of the key features of exploitation policy, confirmed (Table 7):

- taxonomic similarity of exploitation policy of water supply system to the preventive strategy pattern model,
- taxonomic similarity of exploitation policy of sewage system to the breakdown strategy pattern model,
- taxonomic similarity of exploitation policy of heating system to the preventive strategy pattern model.

It should also be noted, that analyzed technical network systems deviate taxonomically from the pattern models (in some cases – significantly) (Fig. 4).

On the one hand, it justifies the conclusion, formulated earlier, about the lack of clear guidelines, concerning distinct nature of exploitation policy of analyzed technical network systems. On the other hand, it indicates a high potential area for a possible modifications. According to the author, such modification should be carried out within and between different categories of maintenance works, and its effect can be minimization of particular differences.

Table 7

Comparison of resultant values of taxonomic assessment of exploitation policyof analyzed technical network systems against the positioning patterns

Technical Network System	Pattern mode strategy	el of breakdown	Pattern mod	el of preventive strategy	Pattern model of predictive strategy		
	Psmin	Pdmin	Psmin	Pdmin	Psmin	Pdmin	
Water supply system	0.7898	1.9709	0.6944	1.8440	0.7275	2.1056	
Sewage system	0.5545	1.1652	0.9385	1.4516	0.6473	1.2987	
Heating system	0.9374	5.0194	0.9194	4.8924	1.0128	5.1540	

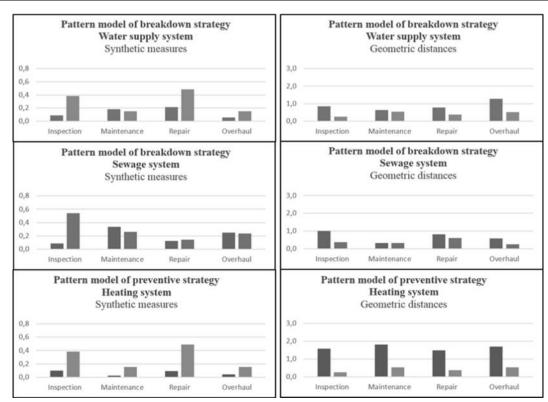


Fig. 4 Graphical comparision of taxonomic models of exploitation policy of analyzed technical network systems against the pattern models

#### CONCLUSIONS

Verification tests, with regard to the possibility of using the developed methodology for taxonomic modelling and assessment of exploitation policy, performed under conditions of functioning of selected technical network systems, confirm the need for an assessment both in the variant – comparative, as well as on a time window.

Positive results tend to continue of research in these areas, which, the author believes, require clarification or further development, both in the model and the application approach. These studies should aim to clarify the scope of applicability and the level of effectiveness of the developed methodology in the sense of its versatility. For this purpose, based on developed assessment models of exploitation policy, it is necessary to carry out analytical and expert interpretation of the results of taxonomic calculations, for possibly large quantity of companies, which manage technical network systems. This will allow modification/ verification of developed methodology, including evaluation/increase its accuracy in view of posed and solved exploitation decision problems.

## REFERENCES

- [1] B. Babiarz and W. Szymański. Ogrzewnictwo. Rzeszów: Oficyna Wydawnicza Politechniki Rzeszowskiej, 2010.
- [2] J. Campbell and A. Jardine. "Asset Management Excellence," Optimizing Equipment Life-Cycle Decisions. Boca Raton: CRC Press LLC, 2011.
- [3] M. Dąbrowski. "Innowacyjny sposób wykorzystania modeli GIS dla potrzeb zarządzania eksploatacją systemu zaopatrzenia w wodę," Mechanik, no. 7, 2014, pp. 363-372.
- [4] S. Denczew. Organizacja i zarządzanie infrastrukturą komunalną w ujęciu systemowym. Warszawa: Szkoła Główna Służby Pożarniczej, 2006.
- [5] S. Denczew. Podstawy modelowania systemów eksploatacji wodociągów i kanalizacji. Lublin: Komitet Inżynierii Środowiska PAN, 2006.
- [6] P. Dohnalik and A. Jędrzejewski. Efektywna eksploatacja wodociągów. Kraków: LEMtech Konsulting Publishers, 2004.
- [7] M.O. Engelhardt, P.J. Skipworth, D.A. Savic, A.J. Saul and G.A. Walters. "Rehabilitation strategies for water distribution networks: a literature review with a UK perspective," Urban Water, no. 2, 2000, pp. 153-170.
- [8] R.A. Fenner. "Approaches to sewer maintenance: a review", Urban Water, no. 4, 2010, pp. 343-356.
- [9] J.F.G. Fernandez and A.C. Marquez. "Framework for implementation of maintenance management in distribution network providers", Reliability Engineering and System Safety, no. 94, 2009, pp. 1639-1649.
- [10] T. Gabryszewski. Wodociągi. Warszawa: Wydawnictwo Arkady, 1983.
- [11] J. Górecki. Sieci cieplne. Wrocław: Oficyna Wydawnicza Politechniki Wrocławskiej, 1997.
- [12] H. Hotloś. Ilościowa ocena wpływu wybranych czynników na parametry i koszty eksploatacyjne sieci wodociągowych. Wrocław: Oficyna Wydawnicza Politechniki Wrocławskiej, 2007.
- [13] H. Hotloś. Warunki i ocena niezawodności działania sieci wodociągowych i kanalizacyjnych na terenach górniczych. Wrocław: Oficyna Wydawnicza Politechniki Wrocławskiej, 2011.

- [14] J. Kaźmierczak. Eksploatacja systemów technicznych. Gliwice: Wydawnictwo Politechniki Śląskiej, 2000.
- [15] J. Kaźmierczak, A. Loska and M. Dąbrowski. "Use of geospatial information for supporting maintenance management in a technical network system," In Proc. 21th European Congress on Maintenance and Asset Management - Euromaintenance 2012, 2012, pp. 287-297.
- [16] A. Kelly. Strategic Maintenance Planning. Oxford: Butterworth-Heinemann, 2006.
- [17] J. Konieczny. Sterowanie eksploatacją urządzeń. Warszawa: Państwowe Wydawnictwo Naukowe, 1975.
- [18] M. Kwietniewski and J. Rak. Niezawodność infrastruktury wodociągowej i kanalizacyjnej w Polsce. Warszawa: Instytut Podstawowych Problemów Techniki PAN, 2010.
- [19] A. Loska. "Methodology of variant assessment of exploitation policy using numerical taxonomy tools," Management Systems in Production Engineering, no. 2(18), 2015, pp. 98-104.
- [20] A. Loska. "Remarks about modelling of maintenance processess with the use of scenario techniques," Eksploatacja i Niezawodność– Maintenance and Reliability, no. 14 (2), 2012, pp. 92-98.
- [21] A. Loska. Wybrane aspekty komputerowego wspomagania zarządzania eksploatacją i utrzymaniem ruchu, Monografia. Opole: Oficyna Wydawnicza Polskiego Towarzystwa Zarządzania Produkcją, 2012.
- [22] K.W. Muhlbauer. Zarządzanie ryzykiem w eksploatacji rurociągów. Warszawa: Wydawnictwo Fluid Systems, 2013.
- [23] S. Nakajima. Introduction to TPM. Total Productive Maintenance. Portland: Productivity Press, 1988.
- [24] M.B. Nantka. Ogrzewnictwo i ciepłownictwo. Gliwice: Wydawnictwo Politechniki Śląskiej, 2013.
- [25] M.J. Parcher. Wastewater collection system maintenance. Basel: Technomic Publishing Company Inc., 1998.
- [26] W. Paszkowski. "Identyfikacja cech diagnostycznych w ocenie środowiska zurbanizowanego zagrożonego hałasem," In Proc. XIX Międzynarodowa Szkoła Komputerowego Wspomagania Projektowania, Wytwarzania i Eksploatacji, Jurata, Mechanik, no. 7, 2015, pp. 155-162.
- [27] M. Roman. Wodociągi i kanalizacja. Podstawy projektowania i eksploatacja. Warszawa: Wydawnictwo Arkady, 1991.
- [28] P.A. Scarf and H.M. Harry. "A framework for maintenance and replacement of a network structured system," International Journal of Production Economics, no. 69, 2001, pp. 278-296.
- [29] J. Studziński. "Kompleksowe zarządzanie miejską siecią wodociągową," Wodociągi – Kanalizacja, no. 12, 2011, pp. 36-39.
- [30] T. Suzuki. TPM in Process Industries. Portland: Productivity Press, 1994.
- [31] J. Szybka, R. Pilch, Z. Broniec and J. Tarnowski. "Ocena ryzyka eksploatacji ciepłociągu," Problemy Eksploatacji, no. 1(50), 2011, pp. 175-183.
- [32] A. Wood and B.J. Lence. "Using Water Main Break Data to Improve Asset Management for Small and Medium Utilities: District of Maple Ridge," B.C. Journal of Infrastructure Systems, no. 2(15), 2009, pp. 111-119.

- [33] R. Wyczółkowski. "Inteligentny system monitorowania sieci wodociągowych," Eksploatacja i Niezawodność – Maintenance and Reliability, no. 1 (37), 2008, pp. 33-36.
- [34] R. Wyczółkowski and G. Matysiak. "Rozwój inteligentnego systemu monitorowania rozdzielczej sieci wodociągowej," Eksploatacja i Niezawodność – Maintenance and Reliability, no. 2 (42), 2009, pp. 71-75.
- [35] B. Żółtowski and S. Niziński. Modelowanie procesów eksploatacji. Radom: Wydawnictwo Naukowe Instytutu Technologii Eksploatacji – PIB, 2010.
- [36] A.W. Żuchowicki and Y.A. Feofanov. Współczesne metody budowy i renowacji sieci wodociągowych i kanalizacyjnych. Koszalin: Wydawnictwo Uczelniane Politechniki Koszalińskiej, 2006.

dr inż. Andrzej Loska Silesian University of Technology, Faculty of Organization and Management Institute of Production Engineering ul. Roosevelta 26, 41-800 Zabrze, POLAND e-mail: andrzej.loska@polsl.pl